Riepilogo dati delle classi prime

Prove trasversali in Entrata

In entrata

FREQUENZE	Campione FASCIA LIV	%
1	**8**	7,9%
2	**23**	22,8%
3	**36**	35,6%
4	**28**	27,7%
5	**6**	5,9%
TOTALE	**101**	100%

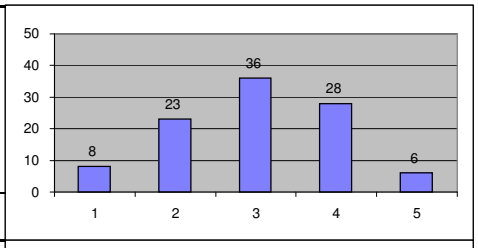

Zanica FREQUENZE classe 1A

	FASCIA LIV	%
1	**0**	0,0%
2	**4**	18,2%
3	**9**	40,9%
4	**7**	31,8%
5	**2**	9,1%
TOTALE	**22**	100%

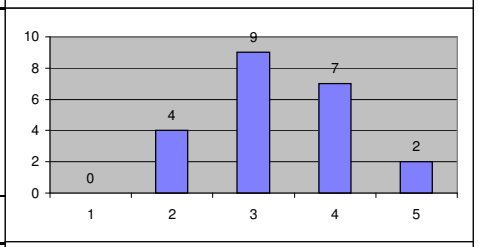

Zanica FREQUENZE classe 1B

	FASCIA LIV	%
1	**4**	17,4%
2	**0**	0,0%
3	**9**	39,1%
4	**9**	39,1%
5	**1**	4,3%
TOTALE	**23**	100%

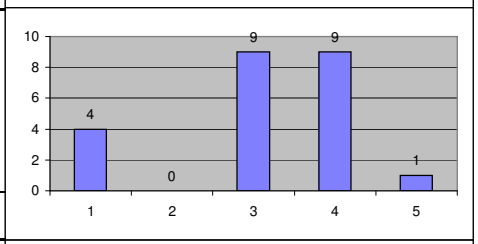

Zanica FREQUENZE classe 1C

	FASCIA LIV	%
1	**3**	12,5%
2	**5**	20,8%
3	**12**	50,0%
4	**2**	8,3%
5	**2**	8,3%
TOTALE	**24**	100%

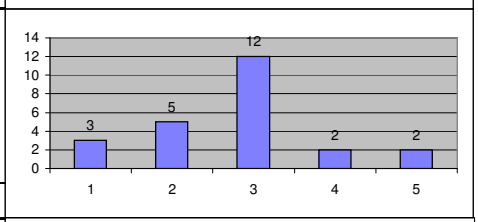

Comun Nuovo FREQUENZE classe 1A

	FASCIA LIV	%
1	**0**	0,0%
2	**8**	50,0%
3	**2**	12,5%
4	**5**	31,3%
5	**1**	6,3%
TOTALE	**16**	100%

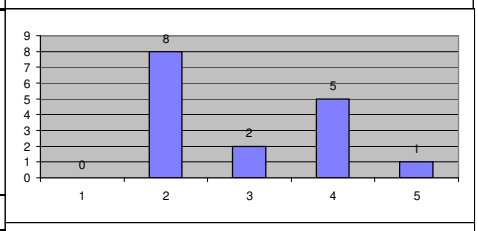

Comun Nuovo FREQUENZE classe 1B

	FASCIA LIV	%
1	**1**	6,3%
2	**6**	37,5%
3	**4**	25,0%
4	**5**	31,3%
5	**0**	0,0%
TOTALE	**16**	100%

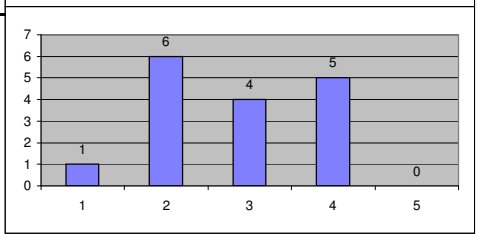

Scuole Comun Nuovo FREQUENZE classe 1°

	FASCIA LIV	%
1	**1**	3,1%
2	**14**	43,8%
3	**6**	18,8%
4	**10**	31,3%
5	**1**	3,1%
TOTALE	**32**	100%

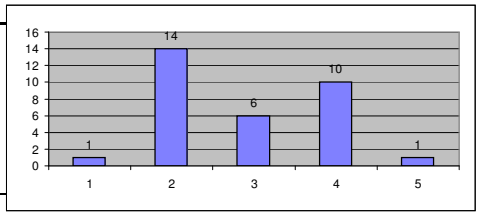

Zanica FREQUENZE classe 1°
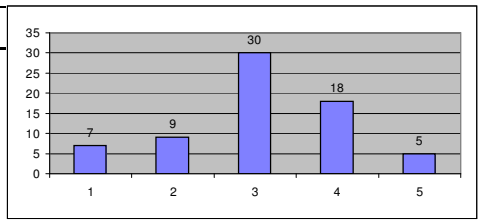
	FASCIA LIV	%
1	**7**	10,1%
2	**9**	13,0%
3	**30**	43,5%
4	**18**	26,1%
5	**5**	7,2%
TOTALE	**69**	100%